

MEDIA GUIDE "77"



METROS-CROATIA SOCCER CLUB

1976 N.A.S.L. CHAMPS

TABLE OF CONTENTS

Club Directory	2
Staff Photos	3
Coaches, Trainers	4
NASL Directory	4,5
Divisional Alignment	6
Final Standings	7
Rules of Soccer	8, 9
1976 Final Scoring	10
1976 Playoff Scoring	11
1976 Results	11,12,13
Player Information	14,15,16,17
Roster	18
Individual Awards and Standings 1976	19
All-time Scoring Leaders	20
NASL Honour Roll	21
College Draft 1977	22,23
Hermann Trophy	23
All-time NASL Records	23,24,25,26
Glossary of Terms	26,27
The Shootout	28
1976 NASL All-Star Team	29
1971 Season	30
1972 Season	31
1973 Season	32
1974 Season	33
1975 Season	34
1976 Season	35
Media Information	36
1977 NASL Schedule	37,38,39
1977 Toronto Schedule	40

Credits Toronto Metros-Croatia Soccer Club
 Division of Prosoccer Limited

Compiled by Richard Matthew, Director of Public Relations

Special Thanks Colin Jose, Jim Beatty and NASL league Office

Printed by JHB Graphics

1977 CLUB DIRECTORY

President	John Sola
Managing Director	Sam Paric
Director	Peter Lucic
Director	Mike Broz
General Manager	George Simcic
Technical Director	Marjan Kenfelja
Coach	Ivan Sangulin
Assistant Coach	Marjan Bilic
Sales Director	Mike Basic
Public Relations Director	Rick Matthew
Office Manager	Brenda Cope
Receptionist	Siobhan Pierce
Stadium	Varsity
Capacity	22,000
Playing Surface	Grass
Team Colours	Red, White, and Blue
Offices	1678 Bloor St. W. Suite 202 Toronto, Ontario M6P 1A8 416-766-1103 Telex 06-219803





Sam Paric
Managing Director



Peter Lucic
Director



Mick Bros
Director



George Simcic
General Manager



Marjan Kenfelja
Technical Director



Mike Basic
Sales Director



Ivan Sangulin
Coach



Marjan Bilic
Assistant Coach



Pat Quinn
Trainer



Mike Krijan
Ass. Trainer

NASL CLUB DIRECTORY

CHICAGO STING

Suite 1525
333 N. Michigan Ave.
Chicago, Ill. 60601
(312) 332-2292
GM: Jim Walker
Coach: Bill Foulkes
PR: Howard Balson,
Linda Pacer
Mktg: Howard Balson

DALLAS TORNADO

6116 N. Central Expy.
Dallas, Texas 75206
(214) 750-0900
GM: Dick Berg
Coach: Al Miller
PR: Bill Darling,
Walter Covert

PORTLAND TIMBERS

Suite 10151 S.W. Barbur Blvd.
Portland, Oregon 97219
(503) 245-6464
Act. GM: Keith Williams
Coach: Brian Tiler
PR: John Hahn
Mktg:

ROCHESTER LANCERS

812 Wilder Building
Rochester, N.Y. 14614
(716) 232-2420
GM: Richard Kraft
Coach: Don Popovic
PR: Jerry Epstein
Mktg: Jerry Epstein

NASL CLUB DIRECTORY

CONNECTICUT BICENTENNIALS

965 Dixwell Avenue
Hamden, Conn. 06514
(203) 789-0365
Pres. & GM: Bill Cox
Coach: Bobby Thomson
PR: Rudy Schiffer
Mktg: Al Soloman

TEAM HAWAII

Suite 602
745 Fort Street
Honolulu, Hawaii 96813
(808) 536-2334
GM: Don Paul
Coach: Hubert Vogelsinger
PR: Sonny Tate
Mktg:

LAS VEGAS QUICKSILVERS

Suite 106
Maryland Prof. Bldg. Two
3121 So. Maryland Pkwy.
Las Vegas, Nevada 90109
(702) 733-8326
GM: Paul Deese
Coach: Derek Trevis
PR: Jerry Kissel
Mktg: Kris Harris

LOS ANGELES AZTECS

Plush Horse Inn
1700 S. Pacific Highway
Redondo Beach, Ca. 90277
(213) 373-8522
GM: John Chaffetz
Coach: Terry Fisher
PR: Bill Hanson
Mktg: Mike Boyle,
Dick White

FT. LAUDERDALE STRIKERS

5100 N. Federal Highway
Ft. Lauderdale, Fla. 33308
(305) 491-5140
GM: Krikor Yepremian
Coach: Ron Newman
PR: Steve Rankin
Mktg: Ken Small

MINNESOTA KICKS

7200 France Ave. So.
Edina, Minn. 55435
(612) 920-8211
GM: Kent Kramer
Coach: Freddie Goodwin
PR: Dave Ferroni
Mktg: Kent Kramer

COSMOS

75 Rockefeller Plaza
New York, New York 10019
(212) 484-6010
GM: Mike Martin
Coach: Gordon Bradley
PR: Jim Trecker
Mktg: John O'Reilly

ST. LOUIS STARS

Suite 317
940 West Port Plaza
St. Louis, Mo. 63141
(314) 878-6300
GM: Jack Galmiche
Coach: John Sewell
PR: Steve Weaver
Mktg: Dan Shasserre

SAN JOSE EARTHQUAKES

Suite 272
2025 Gateway Place
San Jose, California 95110
(408) 998-5425
Asst. to Pres: Johnny Moore
Coach: Gabbo Gavric
PR: Tom Mertens
Mktg: Jack Previte

SEATTLE SOUNDERS

300 Metropole Bldg.
Seattle, Washington 98104
(206) 628-3551
GM: Jack Daley
Coach: Jim Gabriel
PR: Keith Askenazi
Mktg: Steve Wallace,
Brian Runnels

TAMPA BAY ROWDIES

Suite 109
1311N. West Shore Blvd.
(813) 870-1122
GM: Beau Rogers
Coach: Eddie Firmani
PR: Franc Marcos
Mktg: Marty Rotberg

VANCOUVER WHITECAPS

Suite 110
885 Dunsmuir Street
Vancouver, B.C.
Canada V6C 1N5
(604) 683-2255
GM: John Best
Coach: Eckhard Krautzen
PR: Sam Lenarduzzi, John Good
Mktg: Dick Jaffe

WASHINGTON DIPLOMATS

RFK Stadium
22 & E. Capitol Sts.
Washington, D.C. 20003
(202) 544-5425
GM: John Carbray
Coach: Dennis Violett
PR: Terry Hanson
Mktg: Mike Ayers

1977 NASL DIVISIONAL ALIGNMENT

ATLANTIC CONFERENCE

Eastern Division

Ft. Lauderdale Strikers
(Lockhart Stadium)
The Cosmos
(Giants Stadium)
Tampa Bay Rowdies
(Tampa Stadium)
Washington Diplomats
(RFK Stadium)

Northern Division

Chicago Sting
(Soldier Field)
Connecticut Bicentennials
(Yale Bowl)
Rochester Lancers
(Holleder Stadium)
St. Louis Stars
(Francis Field)
Toronto Metros
(Varsity Stadium)

PACIFIC CONFERENCE

Western Division

Minnesota Kicks
(Metropolitan Stadium)
Portland Timbers
(Civic Stadium)
Seattle Sounders
(Kingdome)
Vancouver Whitecaps
(Empire Stadium)

Southern Division

Dallas Tornado
(Ownby Stadium)
Team Hawaii
(Aloha Stadium)
Las Vegas Quicksilvers
(Las Vegas Stadium)
Los Angeles Aztecs
(Los Angeles Coliseum)
San Jose Earthquakes
(Spartan Stadium)

1977 NASL STANDINGS POINTS SYSTEM

TEAM STANDINGS

Each winning team will be awarded six points toward its NASL season standings. No points will be given for a loss. Winners and losers will receive one point in the standings for each goal scored in a game with a maximum of three such bonus points awarded per team. Winning teams who score three or more goals in the game will receive nine points in the league standings. Losing teams can get no more than three points (for three or more goals) in the standings.

1977 NASL PLAYOFF FORMAT

The NASL's playoff format will again have 12 teams participating in post-season play. The top three teams from each of the four divisions qualify. Play will follow divisional and conference lines. First place teams in each division will have first round byes. Second round and conference championships will be decided on a two-game, home-and-home basis.

SOCCER BOWL '77

The Atlantic Conference champion will meet the Pacific Conference champion in Soccer Bowl '77 on August 28th in Portland, Oregon.

FINAL 1976 NASL STANDINGS*

ATLANTIC CONFERENCE

TEAM	Games			Goals	Goals	Bonus	Total
	Played	Won	Lost	For	Against	Points	Points
NORTHERN DIV.							
Chicago	24	15	9	52	32	42	132
Toronto	24	15	9	38	30	33	123
Rochester	24	13	11	36	32	36	114
Hartford	24	12	12	37	56	35	107
Boston	24	7	17	35	64	32	74
EASTERN DIV.							
Tampa Bay	24	18	6	58	30	46	154
New York	24	16	8	65	34	52	148
Washington	24	14	10	46	38	42	126
Philadelphia	24	8	16	32	49	32	80
Miami	24	6	18	29	58	27	63

PACIFIC CONFERENCE

WESTERN DIV.							
Minnesota	24	15	9	54	33	48	138
Seattle	24	14	10	40	31	39	123
Vancouver	24	14	10	38	30	36	120
Portland	24	8	16	23	40	23	71
St. Louis	24	5	19	28	57	28	58
SOUTHERN DIV.							
San Jose	24	14	10	47	30	39	123
Dallas	24	13	11	44	45	39	117
Los Angeles	24	12	12	43	44	36	108
San Antonio	24	12	12	38	32	35	107
San Diego	24	9	15	29	47	28	82

*(Total points: Win-6 pts., Loss-0 pts.: Bonus points — one point is awarded for each goal scored up to a maximum of three per team per game.)

PLAYOFF RESULTS

SOCCER BOWL '76

August 28 at Seattle — Toronto 3, Minnesota 0 (25,765)

CONFERENCE CHAMPIONSHIPS

August 25 at Minnesota — Minnesota 3, San Jose 1 (49,572)

August 24 at Tampa Bay — Toronto 2, Tampa Bay 0 (28,046)

DIVISION CHAMPIONSHIPS

August 21 at Minnesota — Minnesota 3, Seattle 0 (41,405)

August 20 at San Jose — San Jose 2, Dallas 0 (15,135)

August 20 at Chicago — Toronto 3, Chicago 2 (8,150)

August 20 at Tampa Bay — Tampa Bay 3, New York 1 (36,863)

FIRST ROUND

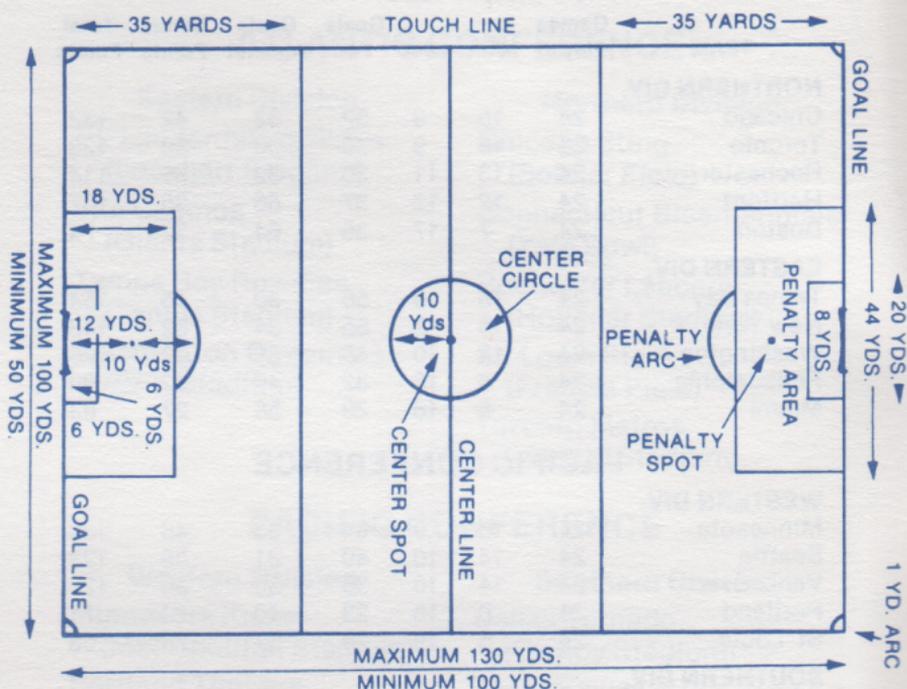
August 18 at Toronto — Toronto 2, Rochester 1 (6,852)

August 18 at Dallas — Dallas 2, Los Angeles 0 (9,413)

August 18 at Seattle — Seattle 1, Vancouver 0 (30,406)

August 17 at New York — New York 2, Washington 0 (22,698)

CONDENSED RULES OF SOCCER



RULE 1 — The Field of Play. (Diagram above)

RULE 2 — The Ball (NASL approved ball — Adidas) circumference 27"-28", weight 14 oz.-16 oz.

RULE 3 — Number of Players. Each team consists of 11 players, one of whom must be the goalkeeper. A maximum of three substitutes may be used.

RULE 4 — Player Equipment. Consists of a shirt, shorts, stockings and shoes. Goalkeeper must wear colors which distinguish him from the other players.

RULE 5 — Referees. One referee is appointed for each match. He is responsible for control of the game and his decisions are final.

RULE 6 — Linesmen. Two linesmen assist the referee by indicating offside, when the ball is out of play, and which team is entitled to the corner kick or throw in.

RULE 7 — Duration of the Game. Shall be two equal periods of 45 minutes unless otherwise agreed upon.

RULE 8 — The Start of Play. A flip of coin decides which team will kick off. Each team must stay on its own half of the field and the defending players must be at least 10 yards from the ball until it is kicked.

After a goal the team scored upon will kick off. After halftime the teams change ends and the kickoff will be taken by the opposite team to that which started the game. A goal cannot be scored directly from a kickoff.

RULE 9 — Ball In and Out of Play. The ball is out of play when (a) it has wholly crossed the goal line or touchline, whether on the ground or in the air, or (b) when the game has been stopped by the referee.

RULE 10 — Method of Scoring. A goal is scored when the whole of the ball has passed over the goal line, between the goal posts and under the cross bar.

RULE 11 — Offside. A player is offside if he is nearer his opponents' goal line than the ball at the moment the ball is played unless, (a) he is in his own half of the field of play, (b) there are two of his opponents nearer to their own goal line than he is, (c) the ball last touched an opponent or was last played by him or (d) he receives the ball direct from a goal kick, a corner kick, a throw in, or when it was dropped by the referee.

Note: This is the Traditional Rule. In 1973 the NASL introduced a "Blue Line" Concept with a line drawn the width of the field 30 yards from each goal (see diagram). Under it, an attacking player is not offside until he is within 35 yards of his opponents' goal rather than midfield, as under the Traditional Rule.

RULE 12 — Fouls and Misconduct. A player who intentionally attempts to or actually: (1) kicks, (2) trips, (3) jumps at, (4) charges violently, (5) charges from behind, (6) strikes, (7) holds or (8) pushes an opponent, or (9) intentionally handles the ball shall be penalized by a direct free kick. Any one of these nine offenses committed in the penalty area by a defender will result in a penalty kick to the offensive team.

A player committing less flagrant violations such as offside, dangerous plays, obstruction or ungentlemanly conduct will be penalized by an indirect free kick.

RULE 13 — Free Kicks. Are classified into two categories: "Direct" (from which a goal can be scored directly against the offending side) and "Indirect" (from which a goal cannot be scored unless the ball has been touched by a player other than the kicker before entering the goal).

For all free kicks the offending team must be at least 10 yards from the ball until it is kicked.

RULE 14 — Penalty Kick. A direct free kick taken at the penalty mark. All players except the player taking the kick and the goalkeeper must stay outside the penalty area and at least 10 yards from the ball (hence the arc at edge of penalty area).

RULE 15 — Throw In. When the ball has wholly crossed the touch-line it is put back into play by a throw in from the spot where it went out and by a player from the opposite team that last touched it. A goal cannot be scored directly from a throw in.

RULE 16 — Goal Kick. When the ball has wholly crossed the goal line after being last touched by a player from the attacking team, it is put back into play by a kick from the goal area by the defending team.

RULE 17 — Corner Kick. When the ball has wholly crossed the goal line after being last touched by a player from the defending team, it is put back into play by a kick from the corner on the side the ball went out by the attacking team.



1976 FINAL SCORING (REGULAR SEASON)

NAME	G.P.	G.	A.	PTS.		
Eusebio	21	16	4	36		
Ivair Ferreira	22	6	10	22		
Ivan Lukacevic	8	3	1	7		
Ivan Grnja	5	1	2	4		
Bruno Pilas	16	1	2	4		
Damir Stuevski	24	1	2	4		
Ted Polak	24	1	1	3		
Robert Iarusci	24	1	1	3		
Zdravko Juricko	6	1	0	2		
Wolfgang Suhnholz	4	0	1	1		
Gene Strenicer	19	0	1	1		
Carmine Marcantonio	23	0	1	1		
Mladen Cukon	21	0	0	0		
Filip Blaskovic	14	0	0	0		
Temis Rigis	10	0	0	0		
Paul D'Agostino	10	0	0	0		
Nick Sevastapoulos	2	0	0	0		
Chris Horrocks	2	0	0	0		
Robert Gemert	1	0	0	0		
Brendan Bradley	1	0	0	0		
Goalkeepers Record	G.P.	Mins.	Saves	G.A.	S.O.	Avg.
Paolo Cimpriel	23	2058	157	22	9	0.96
Zeljko Bilecki	3	180	11	6	0	3.00

METROS-CROATIA INDIVIDUAL STATISTICS NASL PLAYOFF 1976

GAMES MINUTES GOALS ASSISTS POINTS
PLAYED

IVAIR	4	375	4	2	10
EUSEBIO	4	345	2	2	6
LUKACEVIC	4	300	1	1	3
STRENICER	4	345	1	1	3
POLAK	4	375	1	1	3
PILAS	1	30	0	0	0
MARCANTONIO	1	60	0	0	0
GRNJA	2	135	0	0	0
SUTEVSKI	4	330	0	0	0
CUKON	4	375	0	0	0
BLASKOVIC	4	375	0	0	0
IARUSCI	4	375	0	0	0
SUHNHOLZ	4	375	0	0	0

GOALKEEPERS	GAMES	MINUTES	GOALS	SHUTOUTS
BILECKI	4	375	3	2

TORONTO METROS-CROATIA 1976 RESULTS

Sat April 24	Toronto 1 at Miami 0 Scorer: Fearnley (Ivair) 54:00 Shots: by Toronto 11, by Miami 20 Referee: Gino D'Ippolito	attendance: 4,892
Fri April 30	Toronto 0 at Chicago 1 (OT) Scorer: Alon (Peplow) 93:45 Shots: by Toronto 16, by Chicago 15 Referee: Larry King	attendance: 6,126
Sun May 2	Hartford 1 at Toronto 4 Scorers: Taylor (H.McCully) 68:40; Eusebio (Juricko) 45:55; Ivair (pen. shot) 51:25; Eusebio (Sutevski, Ivair) 76:50; Sutevski (Ivair) 78:20 Shots: by Toronto 21, by Hartford 8 Referee: Tony Nobile	attendance: 4,388

1976 RESULTS (CONT'D)

- Sun May 9 Washington 0 at Toronto 1
 Scorer: Eusebio (Strenicer, Iarusci) 38:00
 Shots: by Toronto 14, by Washington 19
 Referee: Gordon Hill attendance: 4,205
- Sun May 16 Tampa Bay 0 at Toronto 2
 Scorers: Iarusci (Rigas, Eusebio) 33:00;
 Juricko (Ivair D'Agostino) 85:00
 Shots: by Toronto 27, by Tampa Bay 17
 Referee: Bill Maxwell attendance: 3,890
- Fri May 21 Toronto 0 at Vancouver 1 (TB)
 Shots: by Toronto 17, by Vancouver 24
 Referee: Toros Kribitjan attendance: 8,042
- Wed. June 2 Los Angeles 0 at Toronto 2
 Scorers: Eusebio (Ivair, Marcantonio)
 33:00; Eusebio (pen.shot) 73:00
 Shots: by Toronto 24, by Los Angeles 7
 Referee: Peter Johnson attendance: 6,580
- Fri June 4 Toronto 2 at San Antonio 1
 Scorers: Ivair 66:00; Eusebio 74:00; Hood 80:00
 Shots: by Toronto 13, by San Antonio 16
 Referee: Dante Maglio attendance: 6,789
- Fri June 11 Toronto 2 at Rochester 1 (TB)
 Scorers: Moia (C.Silva, Stojanovic) 25:30;
 Pilas (Ivair) 65:13
 Shots: by Toronto 14, by Rochester 16
 Referee: Joe DiSalvatore attendance: 4,418
- Sun June 13 San Jose 0 at Toronto 1 (TB)
 Shots: by Toronto 28, by San Jose 16
 Referee: Gordon Hill attendance: 4,202
- Fri June 18 Toronto 0 at New York 3
 Scorers: Tinnion (Chinaglia) 1:58; Clements
 (Pele) 9:40; Chinaglia (Siega) 89:52
 Shots: by Toronto 22, by New York 19
 Referee: Larry King attendance: 18,612
- Sun June 20 Philadelphia 1 at Toronto 0
 Scorer: Lopez 83:40
 Shots: by Toronto 35, by Philadelphia 8
 Referee: Bill Maxwell attendance: 5,910
- Sun June 27 Miami 0 at Toronto 1 (TB)
 Shots: by Toronto 31, by Miami 8
 Referee: Gino D'Ippolito attendance: 6,155
- Fri July 2 Toronto 0 at Washington 1
 Scorer: DeLeon 82:00
 Shots: by Toronto 9, by Washington 19
 Referee: Tony Nobile attendance: 7,101
- Mon July 5 Toronto 1 at Boston 0 (TB)
 Shots: by Toronto 23, by Boston 27
 Referee: Roger Schott attendance: 3,319
- Wed July 7 New York 3 at Toronto 0
 Scorers: Mifflin (Chinaglia) 9:35; Eddy (Pen.
 shot) 44:30; Tinnion (Aitken) 84:38
 Shots: by Toronto 25, by New York 10
 Referee: Peter Johnson attendance: 12,123

1976 RESULTS (CONT'D)

- Sun July 11 Portland 1 at Toronto 2 (TB)
 Scorers: Dangerfield 27:43; Eusebio
 (Ivair, Polak) 55:59
 Shots: by Toronto 23, by Portland 15
 Referee: Bill Maxwell attendance: 3,490
- Wed July 14 Toronto 1 at Minnesota 3
 Scorers: Futcher (Litt) 6:54; Ivair 18:52; Litt
 (Webster, West) 20:16; Futcher 82:51
 Shots: by Toronto 12, by Minnesota 12
 Referee: Larry King attendance: 20,290
- Sat July 17 Toronto 1 at Tampa Bay 4
 Scorers: Toronto own goal 36:42 (Cukon);
 Lindsay 41:08; Pilas (Ivair) 50:42; Marsh
 (Rinto Cantillo) 66:04; Smethurst 76:48
 Shots: by Toronto 19, by Tampa Bay 24
 Referee: Gino D'Ippolito attendance: 12,869
- Sat July 24 Toronto 4 at Hartford 5 (TB)
 Scorers: J. Coyne (Foggon) 0:41; J. Coyne
 (Pike) 7:55; Foggon (Pike, L. Coyne) 20:30;
 Ivair (Eusebio) 48:30; Ivair 61:15;
 Eusebio 72:15; O'Neill (Pike) 78:45;
 Eusebio (Ivair) 88:00
 Shots: by Toronto 19, by Hartford 16
 Referee: Gino D'Ippolito attendance: 4,122
- Wed Aug 4 Chicago 0 at Toronto 2
 Scorers: Ivair (Sutevski) 15:40; Eusebio
 (Grnja) 54:10
 Shots: by Toronto 23, by Chicago 16
 Referee: Gordon Hill attendance: 3,850
- Fri Aug 6 Toronto 2 at Philadelphia 1
 Scorers: Iarusci (own goal) 2:45; Eusebio
 4:15; Grnja 34:55
 Shots: by Toronto 18, by Philadelphia 11
 Referee: Ken Weurtz attendance: 3,220
- Wed Aug 11 Boston 2 at Toronto 6
 Scorers: Eusebio (Lukacevic, Grnja) 31:20;
 Lo Grasso 32:30; Eusebio (pen shot) 50:32;
 Eusebio (Suhnholz) 60:00; Lukacevic (Eusebio)
 61:24; Walsh (Bowery, Nover) 63:50; Eusebio
 65:16; Lukacevic (Ivair) 88:34
 Shots: by Toronto 21, by Boston 12
 Referee: Gordon Hill attendance 5,545
- Sun Aug 15 Rochester 1 at Toronto 3
 Scorers: Eusebio (Lukacevic, Ivair) 1:20;
 Lukacevic (Eusebio) 22:40; Moia (Archibald)
 37:39; Polak 47:20
 Shots: by Toronto 24, by Rochester 15
 Referee: John DiSalvatore attendance: 6,321
- Total Toronto Attendance 166,466 (average 6,931)
 Home: 69,088, average 5,757
 Away: 97,378, average 8,114



1. Zeljko Bilecki

Goalkeeper . . . 4-28-50 at Zagreb, Croatia

6'1" 180 lbs. Canadian Citizen
Team Captain . . . member of the Canadian National Team . . . registered 8 shutouts as a rookie in 1975 . . . counted 2 more last year in playoffs . . . saw limited action last season behind Paolo Cimpel . . . played with Toronto Croatia in NSL before signing with M-C's.



2. Robert Iarusci

Defender . . . 11-8-54 at Toronto, Ontario

6' 185 lbs. Canadian citizen
product of local minor soccer program in Westwood . . . Phys. Ed. Major at York University... played with Toronto Italia in NSL before joining M-C's . . . member of National team.



3. Ted Polak

Midfielder . . . 11-17-44 at Vienna, Austria

6' 185 lbs. Polish citizen
former player with Wisla Krakow and member of Polish national team . . . fourth season with club . . . can also play on back line.



4. Filip Blaskovic

Defender . . . 7-5-45 at Zagreb, Croatia

6' 175 lbs. Croatian citizen
former captain of Dinamo Zagreb... second season with Metros-Croatia . . . uncanny sense of timing on headers . . . defensive standout in last year's Soccer Bowl.



5. Mladen Puselj

Midfielder . . . 12-29-52 at 5'7" 145 lbs. Croatian citizen played with Zagreb 1st div. university graduate with a degree in economics . . . makes up in desire what he lacks in size . . . first season with club.




6. Mladen Cukon

Defender . . . 3-21-46 at Rijeka, Croatia 5'8" 150 lbs. Croatian citizen second season with club . . . played with Osijek in second div. . . steady performer . . . also played with Rijeka and Dinamo Zagreb.



7. Goran Kovacic

Midfielder . . . 1-20-49 at 5'9" 165 lbs. Croatian citizen first season with club . . . played in first div. with Rijeka . . . also played with Split and Hajduk Split.



8. Peter Roe

Forward . . . 9-23-55 at Manchester, England 5'8" 150 lbs. Canadian citizen returns to club following one year absence . . . played with Canadian Olympic team in '76 . . . has been a member of National team and Pan Am Squad . . . also played with Toronto Italia last year product of Chingacousy minor soccer system.



10. Dinko Zutelija

Forward . . . 10-4-48 at Biograd , Croatia.

speedy winger who loves to challenge defenders . . . played with Hajduk Split and Osijek . . . first season with Metros-Croatia . . . also played with Zagreb.



11. Ivair

Midfielder . . . 1-27-45 at Sao Paulo, Brazil


5'9" 150 lbs. Brazilian citizen one of the most popular players to ever play in Toronto . . . former member of Brazilian national team and Fluminense ... magician with ball . . . team jester . . . does an excellent Ray Charles impersonation.



12. Robin Megraw

Defender . . . 8-9-50 . . . at Liverpool, England

5'11" 155 lbs. Canadian citizen first year with M-C's . . . played last year with First Portugese in NSL . . . member of Canada's Pan Am squad and National Team.



14. Damir Sutevski

Defender . . . 9-28-54 . . . at Zagreb, Croatia

5'9" 150 lbs. Croatian citizen third year with club . . . architectural drafting student at Humber College . . . played with Dinamo Zagreb youth team.



15. Kenny Aird

Forward . . . 4-13-47 at Glasgow, Scotland

5'5" 142 lbs. Scottish citizen

Speedy right winger in first season with club . . . played with Heart of Midlothian, Glasgow Celtics and St. Johnstone . . . often compared with Celtic great, Jimmy Johnson because of size.



17. Frank Lomonaco

Forward . . . 12-10-55 at Portenz, Italy

5'9" 170 lbs. Italian citizen

Although Italian citizen, has lived most of his life in England . . . played with Worcester City before emigration to Canada . . . impressed club during winter training to earn spot on roster.



18. Bruno Pilas

Forward . . . 11-21-50 . . . at Zagreb, Croatia

5'8" 165 lbs. Croatian citizen

senior member of club in terms of service, now entering 5th season . . . played with Canadian champions, Toronto Croatia before coming to Canada.



24. John Brozovic

Goalkeeper . . . 9-10-56 . . . at Toronto, Ontario

6'1" 180 lbs. Canadian citizen

keeper for Ontario High School Champions, Downsview . . . currently finishing Bus. Administration studies at Humber College . . . played with Toronto Croatia juniors.

METROS-CROATIA ROSTER . . . APRIL 10, 1976

No.	Name	Pos.	Birthdate	Ht.	Wt.	Citizenship
1	Zeljko Bilecki	G	4-28-50	6-1	180	Canadian
2	Robert Iarusci	D	11-8-54	6	185	Canadian
3	Ted Polak	D	11-17-44	6	170	Polish
4	Filip Blaskovic	D	7-5-45	6	175	Croatian
5	Mladen Puselj	M	12-29-52	5-7	145	Croatian
6	Mladen Cukon	D	3-21-46	5-8	150	Croatian
7	Goran Kovacic	M	10-20-49	5-9	165	Croatian
8	Peter Roe	F	9-23-55	5-8	150	Canadian
9	Mario Jutt	F	10-27-48	6-1	180	Croatian
10	Dinko Zutelija	F	10-4-48	5-8	150	Croatian
11	Ivair Ferreira	M	8-9-50	5-9	155	Brazilian
12	Robin Megraw	D	8-9-50	5-11	155	Canadian
14	Damir Sutevski	D	9-28-54	5-9	150	Croatian
15	Kenny Aird	F	4-13-47	5-5	142	Scottish
17	Frank Lomonaco	F	12-10-55	5-9	170	Italian
18	Bruno Pilas	F	11-21-50	5-8	165	Croatian
23	Marjan Bilic	D	2-24-40	5-8	180	Canadian
24	John Brozovic	G	9-10-56	6-1	180	Canadian

Coach Ivan Sangulin

Asst. Coach Marjan Bilic

Trainer Pat Quinn

Trainer Mike Krijan

MOST VALUABLE PLAYER

- 1967 — Ruben Navarro (Philadelphia Spartans)
- 1968 — John Kowalik (Chicago Mustangs)
- 1969 — Cirilio Fernandez (Kansas City Spurs)
- 1970 — Carlos Metidieri (Rochester Lancers)
- 1971 — Carlos Metidieri (Rochester Lancers)
- 1972 — Randy Horton (New York Cosmos)
- 1973 — Warren Archibald (Miami Toros)
- 1974 — Peter Silvester (Baltimore Comets)
- 1975 — Steven David (Miami Toros)
- 1976 — Pele (New York Cosmos)

ROOKIE OF THE YEAR

- 1967 — Willie Roy (Chicago Spurs)
- 1968 — Kaizer Motaung (Atlanta Chiefs)
- 1969 — Siegfried Stritzl (Baltimore Bays)
- 1970 — Jim Leeker (St. Louis Stars)
- 1971 — Randy Horton (New York Cosmos)
- 1972 — Mike Winter (St. Louis Stars)
- 1973 — Kyle Rote, Jr. (Dallas Tornado)
- 1974 — Douglas McMillan (Los Angeles Aztecs)
- 1975 — Chris Bahr (Philadelphia Atoms)
- 1976 — Steve Pecher (Dallas Tornado)

TOP TWENTY SCORERS — 1976

Player (Team)	Games	Goals	Assists	Points
Giorgio Chinaglia, New York	19	19	11	49
Derek Smethurst, Tampa Bay	24	20	5	45
Pele, New York	22	13	18	44
Mike Stojanovic, Rochester	24	17	7	41
Alan Willey, Minnesota	23	16	7	39
George Best, Los Angeles	23	15	7	37
Ilija Mitic, San Jose	24	14	9	37
Eusebio, Toronto	21	16	4	36
Ron Futcher, Minnesota	20	14	6	34
Paul Child, San Jose	23	13	8	34
Jeff Bourne, Dallas	22	15	3	33
Rodney Marsh, Tampa Bay	21	11	9	31
Stewart Scullion, Tampa Bay	24	10	10	30
Mark Liveric, San Jose	20	10	9	29
Paul Cannell, Washington	21	13	2	28
Gordon Wallace, Seattle	21	12	4	28
Al Trost, St. Louis	24	12	3	27
Vitor Moia, Rochester	19	11	3	25
Jim Ryan, Dallas	23	9	7	25
Harry Hood, San Antonio	20	9	7	25

TOP GOALKEEPERS — 1976

(1365 or more minutes played)

Goalkeeper (Team)	Minutes	Saves	Goals	Shutouts	Average
Tony Chursky, Seattle	1981	135	20	9	0.91
Mike Hewitt, San Jose	1657	150	17	6	0.92
Paolo Cimpel, Toronto	2058	157	22	9	0.96
Arnold Mausser, Tampa Bay	2162	201	28	6	1.17
Mervyn Cawston, Chicago	2173	165	29	6	1.20
Phil Parkes, Vancouver	1836	111	25	6	1.23
Shep Messing, New York	1728	166	24	6	1.25
Geoff Barnett, Minnesota	1984	115	28	7	1.27
Bobby Clark, San Antonio	1775	97	25	4	1.27
Blagojec Tamindic, Rochester	2184	157	31	4	1.28

ALL-TIME NASL SCORING LEADERS THROUGH 1976

Player		Games	Goals	Assists	Points
No.	(Present or Last NASL Team)				
1	Ilija Mitic (San Jose)	144	93	33	219
2	Warren Archibald (Rochester)	162	58	39	155
3	Carlos Metidieri (Boston)	129	61	28	150
4	Randy Horton (Hartford)	89	51	24	126
5	Paul Child (San Jose)	91	48	23	119
6	Kaizer Motaung (Denver)	105	50	18	118
7	Manfred Seissler (Montreal)	87	43	27	113
8	Willie Roy (Chicago)	99	42	29	113
9	Art Welch (San Diego)	167	35	41	111
10	Casey Frankiewicz (Boston)	110	44	20	108
11	Leroy Deleon (Washington)	107	42	19	103
12	Cirilo "Pepe" Fernandez (Seattle)	75	42	18	102
13	John Kowalik (Chicago)	42	39	12	90
14	Pat McBride (St. Louis)	175	32	26	90
15	Derek Smethurst (Tampa Bay)	46	38	8	84
16	Eli Durante (Rochester)	170	29	26	84
17	Steve David (Miami)	53	37	6	80
18	Mike Renshaw (Dallas)	147	23	32	78
19	Iris DeBrito (Denver)	68	29	15	73
20	Kyle Rote, Jr. (Dallas)	76	25	21	71
21	Jorge Siega (New York)	109	21	29	71
22	Tommy Ord (Vancouver)	76	27	12	66
23	Ade Coker (Minnesota)	49	26	13	65
24	John Coyne (Hartford)	62	22	19	63
25	Freddie Mwila (Atlanta)	119	25	12	62

NASL HONOR ROLL

Champions	Runners-Up
1967 — Oakland Clippers (NPSL)	1967 — Baltimore Bays
1967 — Los Angeles Wolves (USA)	1967 — Washington Whips
1968 — Atlanta Chiefs	1968 — San Diego Toros
1969 — Kansas City Spurs	1969 — Atlanta Chiefs
1970 — Rochester Lancers	1970 — Washington Darts
1971 — Dallas Tornado	1971 — Atlanta Chiefs
1972 — New York Cosmos	1972 — St. Louis Stars
1973 — Philadelphia Atoms	1973 — Dallas Tornado
1974 — Los Angeles Aztecs	1974 — Miami Toros
1975 — Tampa Bay Rowdies	1975 — Portland Timbers
1976 — Toronto Metros	1976 — Minnesota Kicks

LEADING SCORER

Year	Player-Team	Games	Goals	Asts.	Pts.
1967	Yanko Daucik (Toronto Falcons)	17	20	8	48
1968	John Kowalik (Chicago Mustangs)	28	30	9	69
1969	Kaiser Motaung (Atlanta Chiefs)	15	16	4	36
1970	Kirk Apostolidis (Dallas Tornado)	19	16	3	35
	Carlos Metidieri (Rochester Lancers)	22	14	7	35
1971	Carlos Metidieri (Rochester Lancers)	24	19	8	46
1972	Randy Horton (New York Cosmos)	13	9	4	22
1973	Kyle Rote, Jr. (Dallas Tornado)	18	10	10	30
1974	Paul Child (San Jose Earthquakes)	20	15	6	36
1975	Steven David (Miami Toros)	21	23	6	52
1976	Giorgio Chinaglia (New York Cosmos)	19	19	11	49

LEADING GOALKEEPER

Year	Player-Team	Games	Saves	Goals	Shut outs	Ave.
1967	Mirko Stojanovic (Oakland Clippers)	29	N.A.	29	10	1.00
1968	Ataulfo Sanchez (San Diego Toros)	22	130	19	N.A.	0.93
1969	Manfred Kammerer (Atlanta Chiefs)	14	56	15	4	1.07
1970	Lincoln Phillips (Washington Darts)	22	96	21	12	0.95
		Minutes				
1971	Mirko Stojanovic (Dallas Tornado)	1359.00	91	11	8	0.79
1972	Ken Cooper (Dallas Tornado)	1260.00	107	12	6	0.86
1973	Bob Rigby (Philadelphia Atoms)	1157.00	78	8	6	0.62
1974	Barry Watling (Seattle Sounders)	1800.00	132	16	8	0.80
1975	Shep Messing (Boston Minutemen)	1639.32	140	17	6	0.93
1976	Tony Chursky (Seattle Sounders)	1981.00	135	20	9	0.91

1977 COLLEGE DRAFT — FIRST STAGE

January 12, 1977

	Team	Player	Position	School
ROUND #1				
1.	Dallas (from St. Louis)	Glenn Myernick	Defender	Hartwick
2.	Ft. Lauderdale	Fred Pereira	Forward	Brown
3.	Portland	Dale Russell	Forward	Phila. Textile
4.	San Antonio	Winston DuBose	Goalkeeper	Florida Tech
5.	Seattle (from Las Vegas)	Bruce Rudroff	Midfielder	St. Louis
6.	Washington (from San Antonio through Conn.)	Gene Mishalow	Defender	SIU
7.	Tampa Bay (from Hawaii)	Paul Dueker	Goalkeeper	Akron
8.	Cosmos (from Los Angeles)	Bob Rohrback	Forward	Dayton
9.	Rochester	Dan Droege	Midfielder	St. Louis
10.	Dallas	Keith Van Eron	Goalkeeper	Hartwick
11.	Cosmos (from Vancouver)	Paul Hunter	Defender	Connecticut
12.	Seattle	Elson Seale	Forward	Phila. Textile
13.	Los Angeles (from San Jose)	Steve Burks	Forward	Indiana
14.	Los Angeles (from Washington)	Ken Whitehead	Forward	Simon Fraser
15.	Chicago	Dave Flaschen	Goalkeeper	Brown
16.	Cosmos	Gregory Kourtesis	Midfielder	St. Francis
17.	Tampa Bay	Kevin Eagan	Defender	So. Florida
18.	Minnesota	Mike Strahler	Defender	No. Illinois
19.	Cosmos (from Toronto)	Marcelo Curi	Forward	Brockport
ROUND #2				
20.	Ft. Lauderdale (from St. Louis)	Franz Grueter	Defender	Babson
21.	Ft. Lauderdale	Curtis Leper	Forward	FIU
22.	Portland	Neil Fredrickson	Midfielder	Quincy
23.	Ft. Lauderdale (from Boston)	George Nanchoff	Forward	Akron
24.	San Antonio	Alfonso Guzman	Forward	Westmont
25.	Las Vegas	Dave Bragg	Goalkeeper	Temple
26.	Connecticut	James Bolster	Forward	Denison
27.	Hawaii	Howard Mattfield	Defender	Chico
28.	Dallas (from Los Angeles)	Lincoln Peddie	Forward	Howard
29.	Rochester	Dennis Bozesky	Forward	Missouri-St. Louis
30.	Dallas	Gino Pennachia	Defender	Baltimore
31.	Tampa Bay (from Vancouver)	Mike Knott	Forward	So. Florida
32.	Seattle	Ian Reid	Midfielder	Loyola-Baltimore
33.	San Jose	Greg McKeown	Forward	San Francisco
34.	Washington	Mark Griffiths	Forward	Brown
35.	Chicago	Paul Pringle	Forward	Howard
36.	Cosmos	Shane Kennedy	Goalkeeper	Babson
37.	Tampa Bay	Steve Klaasen	Forward	Brockport
38.	Minnesota	Tim Twellman	Forward	SIU
ROUND #3				
39.	St. Louis	Don Doran	Defender	St. Louis
40.	Ft. Lauderdale	Charlie Krupansky	Defender	Dartmouth
41.	Portland	Tim Murphy	Defender	Davis & Elkins
42.	Tampa Bay (from San Antonio)	Ed Renaud	Defender	Quincy
43.	Las Vegas	David Stahl	Defender	Chico
44.	Connecticut	Mal Roche	Forward	San Francisco
45.	Hawaii	Bruce Gant	Defender	Simon Fraser
46.	Los Angeles	Ron Thomas	Defender	Pomona Pitzer
47.	Rochester	Arn Armstrong	Defender	Brockport
48.	San Antonio (from Dallas)	Tom Tronstad	Defender	San Francisco
	Vancouver	pass		
49.	Seattle	Terry White	Midfielder	Seattle Pacific
50.	San Jose	Frank Fudenna	Defender	Cal. St.-Hayward
51.	San Antonio (from Washington)	Bruno Sarafijanovic	Defender	Lewis
52.	Chicago	Charlie O'Donnell	Forward	Adelphi
53.	Cosmos	Scott Strasburg	Forward	Bucknell

54. Tampa Bay	Frank Vinciguerra	Midfielder	Quincy
55. Minnesota	Mark Moran	Midfielder	SIU
Toronto	pass		

ROUND #4

56. St. Louis	Tom Henson	Defender	SIU
57. Ft. Lauderdale	Robbie Moore	Forward	Bowdoin
58. Portland	Jim Rippey	Midfielder	Davis & Elkins
59. San Antonio	Flavio Vozila	Defender	St. Francis
60. Las Vegas	Ray Sparks	Forward	Nevada-Las Vegas
61. Connecticut	John Taft	Midfielder	Yale
62. Hawaii	Kenny Hall	Goalkeeper	Seattle Pacific
63. Los Angeles	Dave Goldstein	Forward	Clairmont
64. Rochester	Richard Spray	Midfielder	Indiana
65. Dallas	David Grimaldi	Midfielder	Rutgers
Vancouver	pass		
66. Seattle	Paul Mendes	Midfielder	Washington
67. San Jose	Mike Benton	Forward	Santa Clara
68. Washington	Fergus Hopper	Defender	So. Florida
69. Chicago	Tim Holstein	Forward	SIU
70. Cosmos	Tom Lang	Midfielder	Adelphi
71. Tampa Bay	Howie Charbonneau	Defender	Hartwick
72. Minnesota	John Mayer	Forward	Chicago Circle
Toronto	pass		

HERMANN TROPHY

College Soccer Player of the Year

1967 — Dov Markus	1972 — Mike Seerey
Long Island University	St. Louis University
1968 — Mani Hernandez	1973 — Dan Counce
San Jose State	St. Louis University
1969 — Al Trost	1974 — Farrukh Quraishi
St. Louis University	Oneonta State
1970 — Al Trost	1975 — Steve Rabovsky
St. Louis University	Brown University
1971 — Mike Seerey	1976 — Glenn Myernick
St. Louis University	Hartwick College

ALL-TIME NASL RECORDS

INDIVIDUAL OFFENSIVE RECORDS

- Most scoring points, season — 69 — (30 goals, 9 assists) John Kowalik, Chicago Mustangs, 1968 (28 games)
- Most scoring points, game — 12 — Giorgio Chinaglia (New York) vs. Miami 8/10/76
- Most scoring points, one-half — 8 — Andy Provan (Philadelphia) vs. Washington 5/4/74; 4 goals
- Most goals, season — 30 — John Kowalik (Chicago '68); Cirilo Fernandez (San Diego '68)
- Most goals, game — 5 — Giorgio Chinaglia (New York) vs. Miami 8/10/76; Steven David (Miami) vs. Washington 6/20/75
- Most goals, one-half — 4 — Giorgio Chinaglia (New York) vs. Miami 8/10/76; Andy Provan (Philadelphia) vs. Washington 5/4/74
- Most consecutive games scoring a goal — 8 — Derek Smethurst (Tampa Bay) '75
- Fastest goal — :21 — Willie Mfum (New York) vs. Rochester 8/2/71
- Latest goal — 90:00 — Ilija Mitic (Dallas) vs. St. Louis 5/2/72
- Shortest time to score two goals — 1:00 — Morrie Diane (Washington) 7/26/74; Miguel Perrichon (Toronto) 8/7/73
- Shortest time to score three goals — 11:00 — Willie Mfum (New York) 6/9/71
- Shortest time to score four goals — 35:00 — Andy Provan (Philadelphia) vs. Washington 5/4/74
- Most goals on penalty kicks, season — 5 — Manfred Eickerling (Boston) '74; Barry Lynch (Atlanta) '71
- Most goals on penalty kicks, game — 2 — Manfred Eickerling (Boston) vs. Rochester 7/20/74; Barry Lynch (Atlanta) vs. Lanerossi Vicenza (Italy) 6/15/71

- Most penalty kicks missed, season — 2 — Charlie Mitchell (Rochester) '72; Carlos Metidieri (Rochester) '71
- Most assists, season — 18 — Pele (New York) '76
- Most assists, game — 4 — Roberto Aguirre (Miami) vs. New York 6/14/74; Miguel Perrichon (Toronto) vs. Miami 5/6/72
- Most assists, one half — 3 — Alan Wooler (Boston) vs. New York 8/3/75; Roberto Aguirre (Miami) vs. New York 6/14/74; Ian Filby (Montreal) vs. Rochester 7/17/73; Miguel Perrichon (Toronto) vs. Miami 5/6/72
- Most consecutive games with an assist — 5 — Carlos Metidieri (Rochester) '71

GOALKEEPER RECORDS

- Most goals allowed, season — 50 — Arnold Mausser (Hartford) '75
- Best goals against average, season — 0.62 — Bob Rigby (Philadelphia) '73; Mirko Stojanovic (Dallas) '71
- Fewest goals allowed, season — 8 — Bob Rigby (Philadelphia) '73
- Most shut-outs, season — 12 — Lincoln Phillips (Washington) '70
- Most consecutive shut-outs, season — 4 — Zeljko Bilecki (Toronto) '75; Ken Cooper (Dallas) '74; Claude Campos (Rochester) '74, '73
- Most consecutive minutes without allowing a goal — 476 — Claude Campos (Rochester) '72
- Most saves, game — 22 — Mike Winter (St. Louis vs. Rochester) 5/27/73
- Fewest saves, game — 0 — Tony Chursky (Seattle) vs. San Jose 6/4/76; Dave Landry (Portland) vs. San Diego 6/2/76; Zeljko Bilecki (Toronto) vs. Rochester 7/6/75
- Fewest saves, game, both teams — 3 — Zeljko Bilecki (Toronto) 2, Jim May (Rochester) 1, 7/23/75
- Most saves, game without allowing a goal — 21 — Sam Nusum (Montreal) vs. Miami 5/5/73

TEAM GENERAL RECORDS

- Most games won, season — 19 — Oakland '71
- Highest winning percentage, season — 75% — Tampa Bay '76 (18 of 24)
- Fewest games won, season — 2 — Baltimore '69; Dallas '68
- Lowest winning percentage, season — 6% — Dallas '68 (2 of 32)
- Most consecutive games won — 8 — Oakland '68
- Most consecutive games without a loss (regulation time) — 14 — Dallas '74
- Most games lost, season — 26 — Dallas '68
- Most consecutive games lost — 11 — Hartford '75
- Most consecutive games without a victory — 22 — Dallas '68
- Most games tied, season (regulation time) — 12 — New York '68
- Highest percentage of tied games, season (regulation time) — 47% — Toronto '73 (9 of 19)
- Fewest games tied, season (regulation time) — 1 — Baltimore '69
- Lowest percentage of tied games, season (regulation time) — 6% — Baltimore '69 (1 of 16)
- Most tie-breakers, season — 9 — Vancouver '74
- Most tie-breakers won, season — 6 — Miami '74
- Most tie-breakers lost, season — 5 — Vancouver '74; Dallas '74
- Most consecutive tie-breakers, won season — 6 — Miami '74
- Most consecutive tie-breakers, lost season — 3 — Dallas '74; Boston '74; St. Louis '74

TEAM OFFENSIVE RECORDS

- Most goals scored, season — 71 — Oakland '68
- Highest goals per game average, season — 3.3 — Kansas City '69 (53 goals in 16 games)
- Fewest goals scored, season — 15 — Dallas '72
- Lowest goals per game average season — .88 — Dallas '68 (28 in 32 games)
- Most goals, game — 9 — New York (vs. Washington 6/29/75); Oakland vs. St. Louis 7/26/67
- Most goals, game, both teams — 12 — Toronto 8, Chicago 4, 8/27/68
- Largest margin of victory — 9 — Oakland (9-0 vs. St. Louis) 7/26/67
- Most games scoring 5 or more goals, season — 4 — Kansas City '68
- Most games scoring 4 or more goals, season — 8 — Oakland '68
- Most games scoring 3 or more goals, season — 14 — Oakland '68
- Most games scoring 2 or more goals, season — 21 — San Diego '68; Cleveland '68
- Most consecutive games scoring 1 or more goals, season — 24 — Chicago '68
- Most goals two consecutive games — 12 — San Jose '76; New York '75
- Most goals three consecutive games — 15 — Tampa Bay '76; Kansas City '68
- Most goals four consecutive games — 18 — Chicago '76
- Most goals five consecutive games — 21 — Chicago '76; Tampa Bay '76
- Most goals, tie game (regulation time) — 8 — Chicago at Atlanta 6/4/68; Toronto at St. Louis 8/22/68
- Shortest time to score two goals, game — :23 — San Jose (vs. Seattle) 6/20/76
- Shortest time to score three goals, game — 2:00 — Philadelphia vs. Rochester 6/22/73; Toronto vs. Vera Cruz — Mexico 7/1/73
- Shortest time to score four goals — 17:30 — Chicago vs. Philadelphia 6/20/75
- Most games held scoreless — 11 — Montreal '71
- Fewest games held scoreless — 0 — Seattle '75
- Most consecutive games held scoreless — 5 — Miami '76; Denver '74
- Most consecutive minutes held scoreless — 523 — Denver '74
- Most own goals, season — 2 — Dallas '74
- Most shots, game — 43 — New York (vs. Rochester) 8/2/71, 6/9/71
- Most shots, game, both teams — 66 — Baltimore (42) vs. San Jose (24) 5/24/75; New York (43) vs. Rochester (23) 6/9/71
- Fewest shots, game — 1 — Rochester vs. Toronto 7/6/75
- Fewest shots, game, both teams — 16 — Vancouver (9) vs. Hartford (7) 5/24/75; Dallas (9) vs. Toronto (7) 5/5/73; Rochester (5) vs. Hearts (Scotland) (11) 6/9/71
- Most penalty kicks, game — 2 — Several games
- Most penalty kicks, game, both teams — 3 — Dallas (2) vs. San Antonio (1) 4/18/75; Boston (2) vs. Rochester (1) 7/20/74; Dallas (2) vs. New York (1) 8/11/73; Atlanta (2) vs. Lanerossi Vicenza (Italy) (1) 6/15/71
- Most penalty kicks, season — 6 — Chicago '75; Boston '74; Rochester '72
- Most penalty kicks missed, season — 3 — Rochester '72

TEAM DEFENSIVE RECORDS

- Most goals allowed, season — 109 — Dallas '68
Highest average goals per game allowed, season — 3.4 — Dallas (109 in 32 games)
Fewest goals allowed, season — 14 — Philadelphia '73
Lowest average goals per game allowed — .74 — Philadelphia (14 in 19 games) '73
Most goals allowed, game — 9 — St. Louis (vs. Oakland) 7/26/67; Washington vs. New York 6/29/75
Most games holding the opposition scoreless — 12 — Washington '70
Most consecutive games holding opposition scoreless — 4 — Toronto '75; Dallas, Rochester '74; Rochester '72
Most games holding opposition to one goal or none — 18 — Philadelphia '73
Most consecutive games holding opposition to one goal or none — 11 — Los Angeles '67
Most games holding opposition to two goals or fewer — 27 — Oakland '67
Most penalty kicks against, season — 8 — Toronto '71

ATTENDANCE

- Largest attendance, regular season game — 46,164 — Minnesota (Metropolitan Stadium) vs. New York 6/9/76
Largest attendance, playoff game — 49,572 — Minnesota (Metropolitan Stadium) vs. San Jose 8/25/76
Largest attendance, International game — 29,162 — Oakland (Oakland-Alameda County Stadium) vs. Santos-Brazil 8/30/68
Largest total attendance, season — 285,941 — Seattle (12 games) '76
Largest average attendance, season — 23,828 — Seattle (12 games) '76
Largest number of sellouts, season — 7 — Seattle (Memorial Stadium) capacity 14,876
Largest league attendance, season — 2,474,078 — '76 (240 games)
Largest average per game attendance, season — 10,309 — '76
Largest U.S. soccer crowd — 58,128 — Seattle (Kingdome) vs. New York (exhibition) 4/9/76

GLOSSARY OF SOCCER TERMS

CENTER — to pass the ball from a wide position on the field into the penalty area.

CHARGE — pushing the opponent off balance legally by shoulder to shoulder contact.

CLEAR — a throw or kick by the goalkeeper or a kick by the defender in an attempt to get the ball away from the goal area.

CROSS — same type of pass as center.

DEFENDER — primarily a defensive player who assists the goalkeeper in protecting the goal.

DRIBBLE — a way of advancing the ball past defenders by a series of short taps with one or both feet.

FORWARD — primarily an attacking player whose responsibility is to create and score goals.

GOALKEEPER — the last line of defense. The only player who can use his hands within the field of play. He is limited to using his hands only within the penalty area.

HALF-VOLLEY — kicking the ball just as it is rebounding off the ground.

HANDS — illegal act of *intentionally* touching the ball with the hands or arms.

HEADING — a method of scoring, passing and controlling the ball by making contact with the head.

LINKMAN — another name for midfielder.

LOB — a high, soft kick taken on the volley, lifting the ball over the heads of the opponents.

MARKING — guarding an opponent.

MIDFIELDER — is both an offensive and defensive player who is primarily responsible for linking the forwards and defenders.

OBSTRUCTING — preventing the opponent from going around a player by standing in his path.

OVERLAP — the attacking play of a defender going down the touchline past his own winger.

PITCH — another name for the field of play.

SAVE — the goalkeeper stopping an attempted goal by catching or deflecting the ball away from the goal.

SCREEN — retaining possession and protecting the ball by keeping your body between the ball and opponent.

SHOOTOUT — the tie-breaking procedure used in NASL games when teams are tied after playing two sudden death overtime periods. Teams take five alternating shootout attempts at opposing goalkeepers in a one-on-one situation.

SLIDING TACKLE — attempting to take the ball away from the opponent by sliding on the ground.

STRIKER — a central forward position in the team with a major responsibility for scoring goals.

SWEEPER — a defender who roams either in front of or behind the defender line to pick up stray passes.

TACKLING — attempting or taking the ball away from an opponent when both players are playing the ball with their feet.

TRAP — controlling a ball passed close to the player by means of the feet, thighs or chest.

VOLLEY — kicking the ball while it is in flight.

WALL PASS — a pass to a teammate followed by a first time return pass on the other side of the opponent (give and go).

WING — an area of the field near the touchline.

WINGER — name given to the right and left outside forwards.

4-3-3 — the player formation most used today (a goalkeeper, four defenders, three midfielders, three forwards).

4-2-4 — most used alternative formation to the 4-3-3 (a goalkeeper, four defenders, two midfielders and four forwards).

1977 TIE BREAKER PROCEDURE — THE SHOOTOUT

NASL games which are tied at the end of regulation play will be extended by 15 minutes of "sudden death" overtime (two 7½-minute periods). A flip of the coin will decide which team will kick off. The first team to score a goal, either from the field or by penalty kick, shall be the winner. If no score occurs in the first period, play shall be halted by the referee. The teams will change ends of the field. Play will be restarted with a kickoff by the team opposite that which started the overtime period.

If the game remains tied at the end of the second overtime period, the outcome will be decided by The Shootout which involves players on each team challenging the opposing goalkeeper in a one-on-one situation.

The visiting team will kick first and each team will take five chances in alternate order. Attacking players will start with the ball on the 35 yard line and must take their shot within five seconds. Goalkeepers have no movement restrictions within the five-second period.

The kicks shall be ended when one team has achieved an insurmountable advantage, such as scoring on its first three kicks while their opponents miss their first three.

If the teams remain tied after the prescribed five attempts, they shall continue to take alternate kicks until one has scored more than the other after an equal number of attempts. Only players in the game at the end of the overtime period shall be eligible to take such kicks. No player may take a second kick until all other eligible members of his team have done so, at which time they shall continue in any order the team may wish, i.e. they do not have to kick in the same rotation.

1976 NASL ALL-STAR TEAM

FIRST TEAM

Name	Position
Arnold Mausser (Tampa Bay)	Goalkeeper
Bobby Moore (San Antonio)	Defender
Mike England (Seattle)	Defender
Tommy Smith (Tampa Bay)	Defender
Keith Eddy (New York)	Defender
Ramon Miffiin (New York)	Midfielder
Antonio Simoes (Boston, San Jose)	Midfielder
Rodney Marsh (Tampa Bay)	Midfielder
George Best (Los Angeles)	Forward
Pele (New York)	Forward
Giorgio Chinaglia (New York)	Forward

SECOND TEAM

Eric Martin (Washington)	Goalkeeper
Stewart Jump (Tampa Bay)	Defender
George Ley (Dallas)	Defender
Ron Webster (Minnesota)	Defender
Bobby Smith (New York)	Defender
Alan West (Minnesota)	Midfielder
Bob Hope (Dallas)	Midfielder
Al Trost (St. Louis)	Midfielder
Derek Smethurst (Tampa Bay)	Forward
Stewart Scullion (Tampa Bay)	Forward
Jeff Bourne (Dallas)	Forward

HONORABLE MENTION

Paolo Cimpel (Toronto)	Goalkeeper
Dave Gillett (Seattle)	Defender
Bruce Wilson (Vancouver)	Defender
Frank Spraggon (Minnesota)	Defender
Jim Holton (Miami)	Defender
Charlie Cooke (Los Angeles)	Midfielder
Dave Clements (New York)	Midfielder
Wolfgang Suhnholz (Boston, Toronto)	Midfielder
Mark Liveric (San Jose)	Forward
Jim Robertson (Seattle)	Forward
Tommy Ord (Vancouver)	Forward

TORONTO METROS - CROATIA 1975

MAY 3	VANCOUVER (A) 1-4 (PILAS)	/	BILECKI
4	SEATTLE (A) 1-2 (COYNE)	/	POLAK
7	PORTLAND (A) 0-1	/	CEHAIC
19	NEW YORK (H) 1-2 (ROE)	/	FAZLIC
23	PHILADELPHIA(A) 1-0 (SOLAK)	/	ROWAN (BRIAN)
25	SAN JOSE (H) 3-2 (COYNE 3)	/	JUSIC
JUNE 1	BOSTON *(H) 2-1 (PSAKER)	/	PILAS
6	WASHINGTON (A) 1-2 (PSAKER)	/	STRENICER
7	BALTIMORE *(H) 0-1	/	BLAIR
14	HARTFORD (H) 1-0 (COYNE)	/	SOLAK
18	NEW YORK (A) 0-2	/	COYNE
21	LOS ANGELES (H) 4-3 (JUSIC, COYNE, LUKACEVIC 2)	/	ROE
28	BOSTON (A) 1-3 (LUKACEVIC)	/	ARSLANOVIC
JULY 6	ROCHESTER (H) 3-0 (LUKACEVIC 2, POLAK)	/	PSAKER
13	MIAMI (H) 2-0 (BRADVIC, PERIC)	/	PERIC
16	HARTFORD (A) 5-0 (BRADVIC, ROE 2, LUKACEVIC 2)	/	BURNS
19	NEW YORK (H) 3-0 (LUKACEVIC, PERANI, VIERI)	/	Mac PHEE
23	ROCHESTER (A) 2-1 (FERREIRA 2)	/	FERREIRA
26	BOSTON (A) 1-2 (FERREIRA)	/	LUKACEVIC
AUG 1	ROCHESTER (A) 2-0 (BRADVIC, FERREIRA)	/	MAJOR
7	HARTFORD (H) 2-1 (COYNE, VIERI)	/	BRADVIC
9	TAMPA BAY (H) 3-1 (VIERI, FERREIRA, POLAK)	/	BRAND
13	TAMPA BAY (A) 0-1	/	SUTEVSKI
17	OLYMPIAKOS (H) 2-1 (FERREIRA 2)	/	PERANI
		/	VIERI
		/	BURKE

METROS-CROATIA HOTELS ON THE ROAD

Washington	Sheraton-Park	202-265-2000
Ft. Lauderdale	Galt Ocean Mile	305-564-8581
Chicago	McCormick Inn	312-326-3700
Minnesota	Minneapolis Marriott	612-854-7441
Cosmos	Holiday Inn	201-348-3600
Seattle	Edgewater Inn	206-624-7000
Vancouver	Century Plaza	604-688-8338
St. Louis	Chase Park Plaza	314-361-2500
San Jose	Holiday Inn	408-998-0400
Los Angeles	University Hilton	213-748-4141
Connecticut	New Haven Motor Inn	203-884-7661
Tampa Bay	Causway Inn	813-884-7561

Team Name: Toronto Metros-Croatia

Name of PR Director: Rick Matthew 925-4716

Office: 1678 Bloor St. W.

Suite 202

Toronto, Ontario

M6P 1A8

Phone: 766-1103

Writers Regularly Assigned to Club:

John Iaboni - Toronto Sun (A.M.) 360-8311
333 King St. E. Toronto, Ontario

Jim Kernaghan - Toronto Star (P.M.) 367-2314
1 Yonge St. Toronto, Ontario

Jeff Labow - Globe and Mail (A.M.) 361-5333
444 Front St. W. Toronto, Ontario

Wireservice

Canadian Press - 36 King St. E. Toronto, Ontario
364-0321, Mel Sufrin, Ian MacLaine and
Chuck Svoboda.

United Press International - 171 Yonge St. Suite 5051, Toronto,
Ontario 363-8834

1977 REGULAR SEASON SCHEDULE

DAY	DATE	OPPONENT	TIME
Friday	April 8	Portland at Vancouver	2:00 pm
Saturday	April 9	Seattle at Hawaii	7:30 pm
		St. Louis at Ft. Lauderdale	8:00 pm
Sunday	April 10	Tampa Bay at Dallas	8:00 pm
		Cosmos at Las Vegas	2:00 pm
Wednesday	April 13	Los Angeles at San Jose	8:00 pm
Friday	April 15	Toronto at Washington	2:30 pm
Saturday	April 16	Cosmos at Hawaii	7:30 pm
		Las Vegas at Portland	8:00 pm
Sunday	April 17	Dallas at St. Louis	7:30 pm
		Chicago at Tampa Bay	8:00 pm
Saturday	April 23	Minnesota at Seattle	7:30 pm
		Toronto at Ft. Lauderdale	4:00 pm
Sunday	April 24	Rochester at Cosmos	2:00 pm
		Connecticut at Washington	2:30 pm
Friday	April 29	Hawaii at Los Angeles	2:00 pm
		San Jose at Vancouver	2:00 pm
Saturday	April 30	Toronto at Chicago	2:00 pm
		Rochester at St. Louis	7:30 pm
Sunday	May 1	Hawaii at Las Vegas	2:00 pm
		Seattle at San Jose	8:00 pm
Friday	May 6	Connecticut at Ft. Lauderdale	4:00 pm
		Dallas at Cosmos	1:30 pm
Saturday	May 7	Portland at Los Angeles	2:00 pm
		Tampa Bay at Washington	2:30 pm
Sunday	May 8	Minnesota at Vancouver	4:00 pm
		Vancouver at Hawaii	7:30 pm
Monday	May 9	Rochester at Tampa Bay	8:00 pm
		San Jose at Dallas	8:00 pm
Wednesday	May 11	Minnesota at Las Vegas	2:00 pm
		Portland at Seattle	7:30 pm
Friday	May 13	Washington at Ft. Lauderdale	4:00 pm
		St. Louis at Cosmos	2:00 pm
Saturday	May 14	Chicago at Los Angeles	2:00 pm
		Hawaii at Portland	8:00 pm
Sunday	May 15	Washington at Chicago	2:00 pm
		Ft. Lauderdale at Tampa Bay	8:00 pm
Monday	May 18	Los Angeles at Dallas	8:00 pm
		San Jose at Las Vegas	2:00 pm
Wednesday	May 20	St. Louis at Seattle	7:30 pm
		Cosmos at Connecticut	3:00 pm
Friday	May 21	Toronto at Rochester	3:00 pm
		Hawaii at Minnesota	3:00 pm
Saturday	May 22	Vancouver at San Jose	8:00 pm
		Cosmos at Chicago	7:30 pm
Sunday	May 23	Toronto at Minnesota	8:00 pm
		St. Louis at Portland	8:00 pm
Monday	May 25	Las Vegas at St. Louis	7:30 pm
		Connecticut at Tampa Bay	8:00 pm
Wednesday	May 27	Dallas at Hawaii	7:30 pm
		Portland at San Jose	8:00 pm
Friday	May 29	Tampa Bay at Connecticut	3:00 pm
		Chicago at Rochester	3:00 pm
Saturday	May 30	Las Vegas at Toronto	3:00 pm
		Ft. Lauderdale at Cosmos	2:00 pm
Sunday	June 1	Seattle at Washington	2:30 pm
		Minnesota at Los Angeles	2:00 pm
Monday	June 2	Dallas at Vancouver	2:00 pm
		Connecticut at Toronto	8:00 pm
Wednesday	June 4	Minnesota at Hawaii	7:30 pm
		Tampa Bay at Chicago	7:30 pm
Friday	June 6	Vancouver at Las Vegas	8:00 pm
		Los Angeles at Portland	8:00 pm
Saturday	June 7	Washington at St. Louis	7:30 pm
		Rochester at Ft. Lauderdale	8:00 pm
Sunday	June 8	Connecticut at Dallas	8:00 pm
		San Jose at Seattle	7:30 pm
Monday	June 9	Tampa Bay at Toronto	3:00 pm
		Chicago at Cosmos	2:00 pm
Wednesday	June 11	Vancouver at Los Angeles	2:00 pm
		Portland at Minnesota	3:00 pm
Friday	June 13	Las Vegas at Hawaii	7:00 pm
		Washington at San Jose	8:00 pm
Saturday	June 14	Vancouver at Minnesota	8:00 pm
		Hawaii at Chicago	7:30 pm
Sunday	June 15	San Jose at St. Louis	7:30 pm

Saturday	May 28	Ft. Lauderdale at Portland	8:00 pm
		Las Vegas at Dallas	8:00 pm
		Los Angeles at Seattle	8:00 pm
Sunday	May 29	Cosmos at Tampa Bay	8:00 pm
		San Jose at Connecticut	5:00 pm
		Washington at Rochester	8:00 pm
		Hawaii at Toronto	3:00 pm
		Chicago at Minnesota	3:00 pm
Monday	May 30	Ft. Lauderdale at Vancouver	2:00 pm
		St. Louis at Los Angeles	2:00 pm
		Portland at Las Vegas	8:00 pm
Wednesday	June 1	Rochester at Chicago	7:30 pm
Thursday	June 2	Seattle at Dallas	8:00 pm
Friday	June 3	St. Louis at Hawaii	7:30 pm
		Connecticut at Portland	8:00 pm
Saturday	June 4	Ft. Lauderdale at Washington	8:00 pm
		Chicago at Las Vegas	8:00 pm
		San Jose at Minnesota	8:00 pm
Sunday	June 5	Tampa Bay at Rochester	8:00 pm
		Toronto at Cosmos	2:00 pm
		Dallas at Los Angeles	2:00 pm
		Connecticut at Vancouver	2:00 pm
Monday	June 6	Las Vegas at Seattle	7:30 pm
Wednesday	June 8	Vancouver at St. Louis	7:30 pm
		Cosmos at Ft. Lauderdale	8:00 pm
		Rochester at Hawaii	7:30 pm
Thursday	June 9	Dallas at Toronto	8:00 pm
Friday	June 10	Minnesota at Chicago	7:30 pm
Saturday	June 11	Vancouver at Tampa Bay	8:00 pm
		St. Louis at Washington	8:00 pm
		Hawaii at Dallas	8:00 pm
		Rochester at San Jose	8:00 pm
		Seattle at Portland	8:00 pm
Sunday	June 12	Ft. Lauderdale at Connecticut	5:00 pm
		Minnesota at Cosmos	2:00 pm
		Las Vegas at Los Angeles	2:00 pm
Tuesday	June 14	Rochester at Vancouver	8:00 pm
Wednesday	June 15	Seattle at Chicago	7:30 pm
		Hawaii at Connecticut	5:45 pm
		Ft. Lauderdale at St. Louis	7:30 pm
Thursday	June 16	Cosmos at Toronto	8:00 pm
Friday	June 17	Portland at Rochester	8:00 pm
Saturday	June 18	Hawaii at Ft. Lauderdale	8:00 pm
		Las Vegas at San Jose	8:00 pm
		Toronto at Seattle	7:30 pm
		Washington at Dallas	8:00 pm
		Los Angeles at Minnesota	8:00 pm
Sunday	June 19	Tampa Bay at Cosmos	2:00 pm
		St. Louis at Connecticut	5:00 pm
Tuesday	June 21	Toronto at Vancouver	8:00 pm
Wednesday	June 22	Los Angeles at Rochester	8:00 pm
		Hawaii at Tampa Bay	8:00 pm
		Chicago at Washington	8:00 pm
		Seattle at Las Vegas	8:00 pm
		San Jose at Portland	8:00 pm
Thursday	June 23	Cosmos at St. Louis	7:30 pm
		Minnesota at Dallas	8:00 pm
Friday	June 24	Vancouver at Chicago	7:30 pm
Saturday	June 25	Dallas at Ft. Lauderdale	8:00 pm
		San Jose at Hawaii	7:30 pm
		Washington at Minnesota	8:00 pm
		Tampa Bay at Seattle	7:30 pm
Sunday	June 26	Rochester at Connecticut	5:00 pm
		Toronto at St. Louis	7:30 pm
		Los Angeles at Cosmos	2:00 pm
Monday	June 27	Las Vegas at Washington	8:00 pm
		Tampa Bay at San Jose	8:00 pm
Wednesday	June 29	Minnesota at Portland	8:00 pm
		St. Louis at Chicago	7:30 pm
		Los Angeles at Connecticut	5:45 pm
		Ft. Lauderdale at Rochester	8:00 pm
		Dallas at Seattle	7:30 pm
Thursday	June 30	Washington at Toronto	8:00 pm
		Cosmos at Vancouver	8:00 pm
Friday	July 1	Tampa Bay at Ft. Lauderdale	8:00 pm
		Portland at Hawaii	7:30 pm
Saturday	July 2	Chicago at Dallas	8:00 pm
		Cosmos at Los Angeles	2:00 pm
		Connecticut at Las Vegas	8:00 pm
		Toronto at San Jose	8:00 pm
Monday	July 4	Rochester at Washington	8:00 pm
		Toronto at Los Angeles	2:00 pm
		Connecticut at Minnesota	8:00 pm

Tuesday	July 5	Seattle at Vancouver	8:00 pm
Wednesday	July 6	Portland at Chicago	7:30 pm
		St. Louis at Rochester	8:00 pm
		San Jose at Cosmos	7:00 pm
		Washington at Tampa Bay	8:00 pm
Thursday	July 7	Ft. Lauderdale at Toronto	8:00 pm
Friday	July 8	Dallas at Portland	8:00 pm
Saturday	July 9	Connecticut at St. Louis	7:30 pm
		Las Vegas at Tampa Bay	8:00 pm
		Los Angeles at Washington	8:00 pm
		Minnesota at San Jose	8:00 pm
		Cosmos at Seattle	7:30 pm
Sunday	July 10	Dallas at Rochester	8:00 pm
		Chicago at Toronto	8:00 pm
Monday	July 11	Hawaii at Vancouver	8:00 pm
Tuesday	July 12	San Jose at Ft. Lauderdale	8:00 pm
Wednesday	July 13	Las Vegas at Connecticut	5:45 pm
		Chicago at St. Louis	7:30 pm
		Los Angeles at Tampa Bay	8:00 pm
		Seattle at Minnesota	8:00 pm
Thursday	July 14	Portland at Toronto	8:00 pm
Friday	July 15	Cosmos at Rochester	8:00 pm
		Ft. Lauderdale at Hawaii	7:30 pm
		Vancouver at Seattle	7:30 pm
Saturday	July 16	St. Louis at Dallas	8:00 pm
		Tampa Bay at Minnesota	8:00 pm
		San Jose at Washington	8:00 pm
Sunday	July 17	Toronto at Connecticut	5:00 pm
		Portland at Cosmos	7:00 pm
		Ft. Lauderdale at Los Angeles	2:00 pm
		Rochester at Las Vegas	8:00 pm
Tuesday	July 19	Washington at Hawaii	7:30 pm
Wednesday	July 20	Portland at Tampa Bay	8:00 pm
		Connecticut at Chicago	7:30 pm
		Ft. Lauderdale at Las Vegas	8:00 pm
		Rochester at Seattle	7:30 pm
Thursday	July 21	St. Louis at Toronto	8:00 pm
		Vancouver at Dallas	8:00 pm
Friday	July 22	Los Angeles at Hawaii	7:30 pm
		Washington at Portland	8:00 pm
Saturday	July 23	Seattle at Ft. Lauderdale	8:00 pm
		Toronto at Tampa Bay	8:00 pm
Sunday	July 24	Chicago at San Jose	12:00 pm
		Connecticut at Rochester	8:00 pm
		Minnesota at St. Louis	7:30 pm
		Las Vegas at Vancouver	3:00 pm
Wednesday	July 27	Seattle at Connecticut	5:45 pm
		Chicago at Ft. Lauderdale	8:00 pm
		Washington at Cosmos	7:00 pm
		Los Angeles at Las Vegas	8:00 pm
		Dallas at Minnesota	8:00 pm
		Tampa Bay at Portland	8:00 pm
Thursday	July 28	Vancouver at Toronto	8:00 pm
Friday	July 29	Seattle at Rochester	8:00 pm
Saturday	July 30	Ft. Lauderdale at Chicago	7:30 pm
		St. Louis at Tampa Bay	8:00 pm
		Vancouver at Washington	8:00 pm
		Portland at Dallas	8:00 pm
		San Jose at Los Angeles	2:00 pm
		Las Vegas at Minnesota	8:00 pm
Sunday	July 31	Connecticut at Cosmos	7:00 pm
Monday	August 1	Hawaii at San Jose	8:00 pm
Wednesday	August 3	Washington at Connecticut	5:45 pm
		Minnesota at Rochester	8:00 pm
		Dallas at Las Vegas	8:00 pm
Thursday	August 4	Hawaii at Seattle	7:30 pm
		Los Angeles at Vancouver	8:00 pm
Friday	August 5	Tampa Bay at St. Louis	7:30 pm
		Minnesota at Ft. Lauderdale	8:00 pm
Saturday	August 6	Cosmos at Washington	8:00 pm
		Dallas at San Jose	8:00 pm
Sunday	August 7	Chicago at Connecticut	5:00 pm
		Rochester at Toronto	8:00 pm
		Seattle at Los Angeles	2:00 pm
		Vancouver at Portland	2:00 pm

PLAYOFF FORMAT

Tues. - Wed.	August 9-10	First Round
Fri. - Sun.	August 12-14	Division Championships (1st Round)
Tues. - Wed.	August 16-17	Division Championships (2nd Round)
Fri. - Sun.	August 19-21	Conference Championships (1st Round)
Tues. - Wed.	August 23-24	Conference Championships (2nd Round)
Sunday	August 28	Soccer Bowl — '77 (Portland)

1977 TORONTO METROS-CROATIA SCHEDULE

DATE	OPPONENT	TIME	STADIUM
Sun. Apr. 10	at Washington	2:30	Robert F. Kennedy
Sun. Apr. 17	at Fort Lauderdale	4:00	Lockhart
Sat. Apr. 23	at Chicago	2:00	Soldier Field
Sun. May 8	at Rochester	3:00	Holleder
Wed. May 11	at Minnesota	8:00	Metropolitan
Sun. May 15	Las Vegas	3:00	Varsity
Wed. May 18	Connecticut	8:00	Varsity
Sun. May 22	Tampa Bay	3:00	Varsity
Thu. May 26	Lazio	8:00	Varsity
Sun. May 29	Team Hawaii	3:00	Varsity
Thu. Jun. 2	Ipswich Town	8:00	Varsity
Sun. Jun. 5	at the Cosmos	2:00	Giants
Thu. Jun. 9	Dallas	8:00	Varsity
Sun. Jun. 12	Eintracht Braunschweig	8:00	Varsity
Thu. Jun. 16	the Cosmos	8:00	Varsity
Sat. Jun. 18	at Seattle	7:30	Kingdome
Tue. Jun. 21	at Vancouver	8:00	Empire
Sun. Jun. 26	at St. Louis	7:30	Francis Field
Thu. Jun. 30	Washington	8:00	Varsity
Sat. Jul. 2	at San Jose	8:00	Spartan
Mon. Jul. 4	at Los Angeles	2:00	Coliseum
Thu. Jul. 7	Fort Lauderdale	8:00	Varsity
Sun. Jul. 10	Chicago	8:00	Varsity
Thu. Jul. 14	Portland	8:00	Varsity
Sun. Jul. 17	at Connecticut	5:00	Yale Bowl
Thu. Jul. 21	St. Louis	8:00	Varsity
Sat. Jul. 23	at Tampa Bay	8:00	Tampa
Thu. Jul. 28	Vancouver	8:00	Varsity
Sun. Aug. 7	Rochester	8:00	Varsity



TOP L-R

BOTTOM L-R

KAPETANOVIC, EUSEBIO, BILECKI, BLASKOVIC, LUKACEVIC, IARUSCI, CIMPIEL, BILIC, HORROCKS, IVAIR, SUTEVSKI, PILAS, GRNJA, CUKON, SUHNHOLZ.